

features



- Ø8.1mm mounting
- Product will operate over a wide input voltage range
- · Bright nickel plated brass housing, sealed to IP67
- · Fully internally potted to resist shock and vibration
- · Colour diffused lens
- True bi-polar product for low voltage DC applications
- . Other voltages, including DC options are available
- Pack Quantity = 10 Pieces

specifications

Typical characteristics (Ta = 25°C)

Part Number	Colour	Voltage Vac/dc	Current DC (mA)	Luminous Intensity (mcd)	Wave Length (nm)	Operating Temp. (°C)	Storage Temp. (°C)	De-rating Graphs
537-501-75	Red	110 Vac	6	600	630	-40 - +80	-40 - +100	D
537-521-75	Yellow	110 Vac	6	600	585	-40 - +80	-40 - +100	D
537-532-75	Green	110 Vac	6	800	515	-40 - +80	-40 - +100	F
537-930-75	Blue	110 Vac	6	140	465	-30 - +85	-40 - +100	U
537-997-75	White	110 Vac	6	27000	* See below	-30 - +85	-40 - +100	I
537-501-63	Red	12-28	6-16	600	630	-40 - +80	-40 - +100	D
537-521-63	Yellow	12-28	6-16	600	585	-40 - +80	-40 - +100	D
537-532-63	Green	12-28	6-16	800	515	-40 - +80	-40 - +100	F
537-930-63	Blue	12-28	6-16	140	465	-30 - +85	-40 - +100	U
537-997-63	White	12-28	6-16	27000	* See below	-30 - +85	-40 - +100	I

997F-C	*Typical emission colour White				
х	0.31	-	-	-	
у	0.32	-	-	-	

⁻ Intensities (Iv) and colour shades of white (x, y co-ordinates) may vary between LEDs within a batch

to order

to order please contact us on: t: +44 (0)1229 582 430

f: +44 (0)1229 585 155 e: sales@marl.co.uk w: www.leds.co.uk



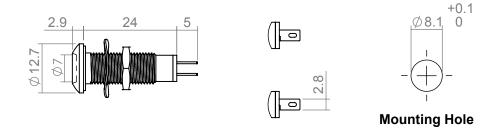


⁻ Products must be de-rated according to the de-rating information. Each de-rating graph refers to specific LEDs. Please refer to graphs on page 3.

⁻ Luminous intensity is measured at 20mA on a discrete LED unless otherwise stated.



technical data



Mounting hole to be clean and burr free.

Dimensions in mm (typical) Not to scale

housing material push on connectors Body Nickel Plated Brass to BS 2874 CZ121 Stainless Steel Grade 303 Nut 14.5 **Panel Seal Termination** Copper with Silver flash finish Lens Polycarbonate 925-000-00 is brass tin plated - for use PC5430 **Encapsulation** with 537 series lamps Zinc Plated Steel **Lock Washer** Dimensions in mm (typical). Not to scale.

technical characteristics

Nylon 6 A82

Series	Max. Power Dissipation	Max. Reverse Voltage	Panel Cutout	Nut Mounting Torque	Min. Mounting Centres	Max. Panel Thickness
537	825	N/A	8.1	0.65	14.5	1.5 - 13.0
units	mW	Vdc	mm	Nm	mm	mm

^{* =} Current version

Header

to order

to order please contact us on: t: +44 (0)1229 582 430 f: +44 (0)1229 585 155

e: sales@marl.co.uk w: www.leds.co.uk

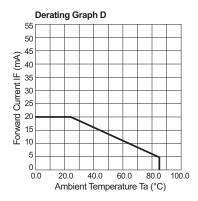


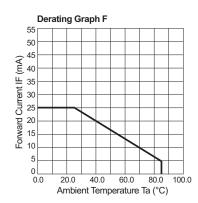


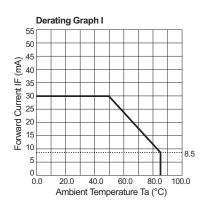
^{^ =} Voltage version



de-rating information







to order

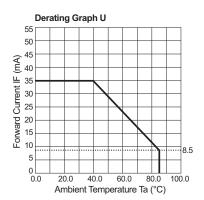
to order please contact us on: t: +44 (0)1229 582 430 f: +44 (0)1229 585 155 e: sales@marl.co.uk w: www.leds.co.uk







de-rating information continued



to order

to order please contact us on: t: +44 (0)1229 582 430 f: +44 (0)1229 585 155 e: sales@marl.co.uk w: www.leds.co.uk







design considerations

Electro-Static Discharge (ESD)

Build up of electro-static discharge occurs in many situations involving people moving and handling products. The range of possible situations is very diverse but voltage levels as high as several thousand volts can and do arise in many individual situations. When an operator charged up to these levels handles a static sensitive device, there is a very probable likelihood that the device will be irreversibly damaged. It is essential that precautions are taken at all stages during manufacture and assembly of these products. Although LEDs were never considered to be static sensitive devices, changes in manufacturing technology and materials used to produce higher intensity products over a large range of the wavelength spectrum have changed this. Marl has an approved system of ESD control from goods in, through production and into final packing and despatch. Marl recommend all users of LED based products follow the guidelines of BS 100015.

Power De-Rating

The forward voltage/ current value of an LED is dependant upon the ambient temperature of the environment in which it is operated. Therefore, care must be taken to operate the LED at the correct voltage/ current values, depending upon the ambient temperature. Consequently, a recommendation regarding operating voltages and currents is given in order to address these temperature effects. This recommendation is termed 'de-rating'. It is usual for forward voltages and currents to be specified for ambient temperature of 25°C. However, because the values of these qualities vary with temperature, please refer to the de-rating graphs for correct operation. Marl accept no liability for any product that is operated higher than the stated

to order

to order please contact us on: t: +44 (0)1229 582 430 f: +44 (0)1229 585 155 e: sales@marl.co.uk w: www.leds.co.uk





